LUX M10



KUBOTA Z482 | 2 CYL | 1500 RPM LIQUID COOLED ENGINE



VERTICAL TELESCOPIC MAST MAX HEIGHT | 9 m LIFETIME WARRANTY



RATED OUTPUT 3.5 kVA - 230V OUTLET SOCKET 1.3 kVA - 230V



FUEL CONSUMPTION 0.55 l/h RUNNING TIME 145 h



LED FLOODLIGHTS | 4X150 W ILLUMINATED AREA | 3200 m²



340° MAST ROTATION ADJUSTABLE FLOODLIGHTS



GALVANIZED METAL BODY 80 µm POWDER COATING



SERIES




LM Series LUX M10

Rough dimensions & weight

Dimensions min.	mm	2390 X 1380 X 2640
Dimensions max.	mm	2390 X 2370 X 9000
Total weight without fuel	Kg	690

Features

Rotation		340°
Floodlight	W	4 X 150 W
Lamps type		LED
Wind stability	Km/h	80
Optional		Light sensor
		Main/generator switch
		Bunded tank




Alternator

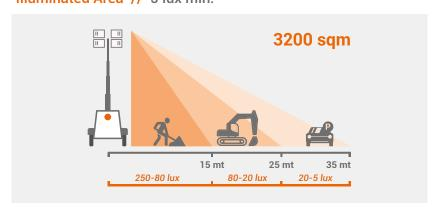
Model		Synchronous Linz Alumen
Frequency	Hz	50
Degree of protection	IP	23
Rated output	kVA/V	3.5 - 230
Outlet socket	kVA	1.3

Engine

Model	Kubota Z	482 2 cyl liquid cooled
Fuel		Diesel
r.p.m.		1500
Noise Level	db at 7 meters	65
Tank capacity	1	80
Running time	h	145
Fuel consumption	l/h	0.55



Illuminated Area // 5 lux min.



Load Delivery

